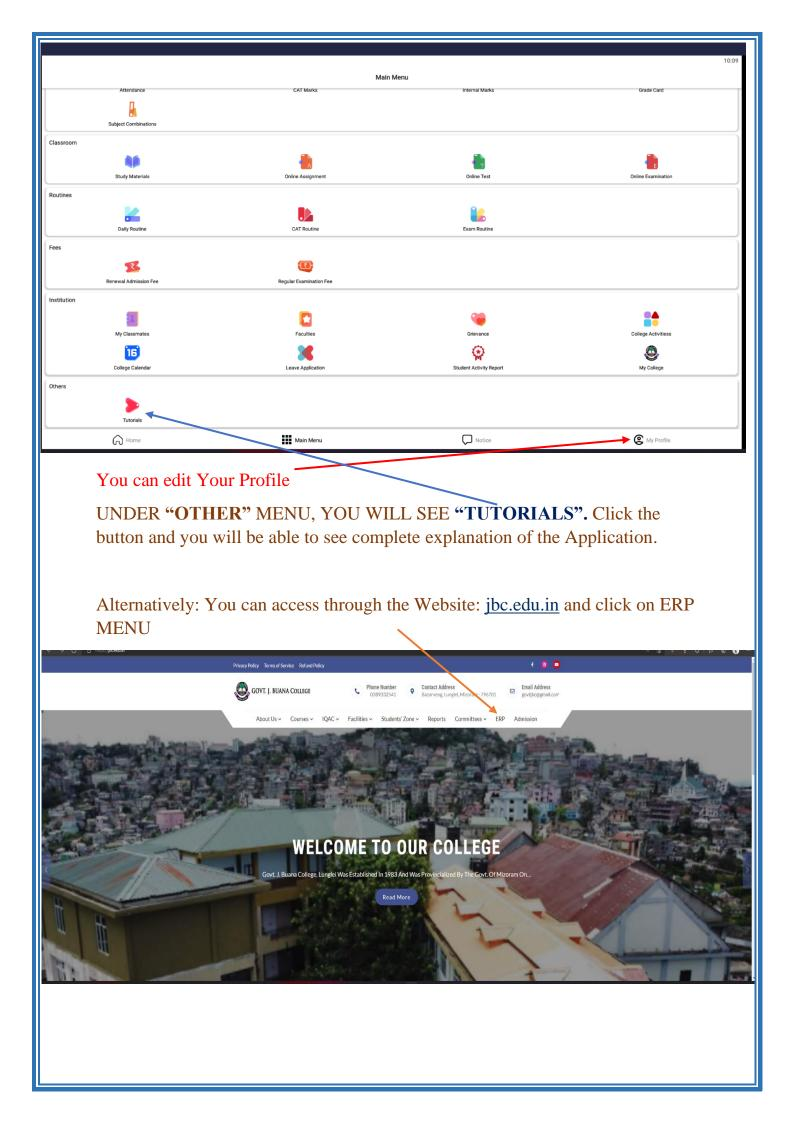


STEP 2: After Installing Open the Application, now you will see the front window of the Application.

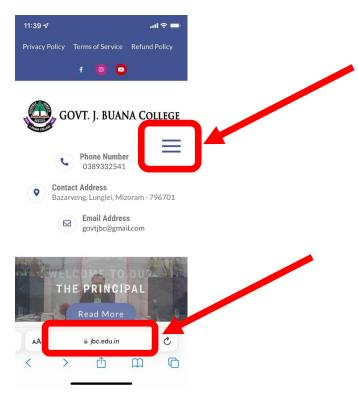
- ✓ Choose "Student" from User Category
- ✓ Your Login ID will be your University Enrolment Number (in full and Capital letters), e.g., 2113BA001/2113BCOM005
- ✓ Your Password will also be your University Enrolment Number (in full and Capital letters), e.g., 2113BA001/2113BCOM005

Sign In		ENTICE AND COLLEGE		10:06
Student				•
Your Login ID LOGI	N ID: UNIVERSITY ROLI	NUMBER		
Password PASS	WORD: UNIVERSITY R	OLL NUMBER		
				Forgot Password? Online Admission (only for New Student)
		LOGIN		
		s and Conditions tracy Policy		
CLICK LOGIN				
CLICK LOOIN				
HERE YOU	WILL SEE		OFILE	
Assignment		Test		
Home	🗱 Main Menu	Notice		C My Profile
	<b></b>	• • •		
Click MENU butto	on: You will se co	mplete Services		

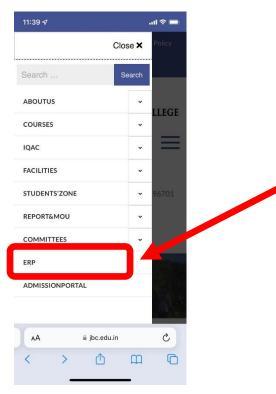


## iPhone Users

STEP 1: Open Safari app on your iPhone and go to the college website <u>https://jbc.edu.in</u> and click the menu button.



STEP 2: After completing Step 1, the following menu will appear. Simply click "ERP".



STEP 3: You will now see the following page. Click the share button at the bottom of the page.

ovt. J. Buana	Online Admissi	on	
ollege			
OGIN			
Choose User*		•	
- Login ID*			
Password*			
LOC	àiN		
Forgot Pa	ssword?	_	
Get IT GOO	gle Play		

STEP 4: A menu will then pop up. Find the option that says "Add to Home Screen" and click it. If you cannot find it you may need to scroll to the bottom of the menu.

11:40 🕫	all 🗢 🖿
LOGIN	
Choose User*	
Student	•
Login ID*	
Password*	
LOGIN	
GJBC: Login jbc.colles.in Options >	×
	0
AirDrop Reminders Books	Telegram
Find on Page	Ę
Add Bookmark	
Add to Home Screen	Ŧ
Add to Reading List	00
Add to Favouritos	

STEP 5: Next, click "Add" at the top right corner to create a shortcut to the ERP website on your homescreen. You can also edit the name of the shortcut before clicking "Add".

12:11 <del>/</del>		'II 🕹 🛑
Cancel	Add to Home Screen	Add
	GJBC ERP	0
An icon will quickly acce	https://jbc.colles.in/ be added to your Home Screen so as this website.	you can .
QW	ERTYU	ΙΟΡ
AS	DFGHJ	ΚL
🛨 Z	XCVBN	M
123	space	done
		Ŷ

STEP 6: After completing the above step, a shortcut will appear on your homescreen. This shortcut will enable you to use the ERP as a separate app on your phone.



STEP 7: Finally, open the shortcut and you will be greeted with the following menu.

